

















Factory in China for Global Market

Head office: Guang Ming District, Shenzhen, China Factory: Nai Rui Industrial Park, No.9, Xin Le No.5 Road, Ma' an Town, Hui Cheng District, Huizhou, Guangdong, China | PC.: 516057

Tel: (86)752 2088 669 E-mail: Sales@e-litelighting.com www.e-litelighting.com

Factory in Malaysia for American Market

Add: 232, Lebuh Kampung Jawa, Free Industrial Zone, Phase 3, Bayan Lepas. Penang. Malaysia.

Architectural & Decorative

LIGHTING SELECTION



ARCHITECTURE & DECORATION

Driven by our passion for innovation, we continue to expand the functionality, performance, applications, and decorative options for the growing new products development.

Creating the dramatic modern lighting by integrating technology-driven design with form and function.

We offer architectural and decorative fixtures that deliver various styles which will accent or define your space.

About Us

E-Lite Lighting Co., Ltd. is a trusted OEM/ODM/NDA partner to many global lighting brands due to specialization in professional LED commercial & architectural lighting design, development and production since 2007.

Our reliable production facility, laboratory and design capability enable partners to realize the best implementation of their ideal concepts and launch cutting edge new products to build brands and markets in their countries with minimal operations investment.

E-Lite's team has decades of experience in lighting industry and can provide high quality and professional comprehensive lighting solutions for customers.



Factory in China



Factory in Malaysia

Index

COLLECTIONS

LINE X 26 48V Low Voltage Track System







LX26-WRD72 008-009



LX26-MINNIE150GL LX26-SURI60 010-011



012-013



LX26-PD300 014-017



LX26-SPD120/150/200 018-021



LX26-PDS40 022-023



LX26-NHU12 024-025



LX26-NVP06 026-027



LX26-NHP12 028-029



Page.032-033

LINE X19/LINE X10



DC24V System 034-039

SKYLINE



DC24V System 040-041



FLEX Flexible Neon Strip







Basic version 042-055

Plus version 056-057

DC48V track inserts

ORBIT Compact Surface Downlight





ORBIT-S 060-067

ORBIT-M 060-067

FINO Decorative Glass Ball





068-075



LX26-SPD120-P 068-075



LX26-SPD120-T 068-075





PLUTO Ourdoor Light for Garden







083-087



083-087

LINE X 26

48V Low Voltage Track System

Shine a light on quality

Quality is not an act, it is a habit.

unctional and Decorative options for the growing LINE X 26 system



LX26-WRD72

Module is closely attached so as to get clean ceiling








LX26-MINNIE150GL

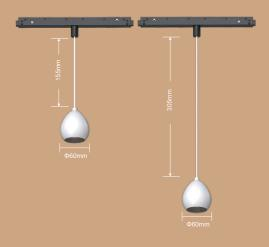




LX26-SURI60-S



LX26-SURI60-M








LX26-PD300





LX26-SPD120/150/200









LX26-PDS40

Combination of accent functional lighting and atmosphere decorative lighting







LX26-NHP12









LINE X 19 series

Compact size profile

24V Low Voltage Track System

Residential Lighting Application

Available in On-Off, Triac Dim



LINE X 10

Extremely thin profile

24V Low Voltage Track System

Residential Lighting Application

Available in On-Off, Triac Dim





SKYLINE S S E R I E S

Discover a new level of freedom of light


Be evolved with a functional network

Having a creative and fun concept






Illuminate your space with flexibility
360° circular lighting neon strip
Creative design and Casual combination






















ORBIT S E R I E S

Light up your world with Orbit
Simplicity is the ultimate sophistication
Pure lines and Essential geometry






ORBIT







O64 | ORBIT SERIES Architectural and Decorative Lighting | O65







Finely crafted lights for a polished look

Four aesthetic colors

Three various sizes



FINO

Features glass masks in four different colors. Customers can choose their favorite match.













SWAMM

Delicate and enchanting addition to the gardens.

Soft glow illuminates the surrounding flora,

casting a warm and inviting ambiance.







CRANE

As the sun sets and the garden fades into darkness,

CRANE becomes a beacon of beauty,
guiding the way and adding a touch of magic to the night.





PLUTO S E R I E S

Typically weather-resistant and durable design,
making PLUTO perfect for use in a variety of outdoor settings.

Compact and aesthetic appeal,
highlighting residential and architectural features of buildings or landscapes.



PLUTO



PLUTO



Super narrow beam angle focuses bright light on specific targets, creating unique visual effects and highlighting key features in outdoor settings.



For complete product portfolio, please refers to our electronic catalogue.

